RC PARTICULARS

Steps to be followed:

- The citizen can visit the following website for availing the faceless services.
- The citizen should enter the following Transport Department URL in the browsers (Google chrome or Firefox) for availing the faceless transactions.
 URL:https://transport.karnataka.gov.in/english
- The citizen can select the vehicle Related Services in the website and visit the URL

URL:

https://vahan.parivahan.gov.in/vahanservice/vahan/ui/statevalidation/homepage.xhtml

- Applicant should enter the vehicle number and select the RTO.
- Application Submission with Aadhar authentication or Mobile authentication.
- Make Payment.
- Print RC Particulars Certificate.

Procedure to Apply RC Particulars or B-extract:

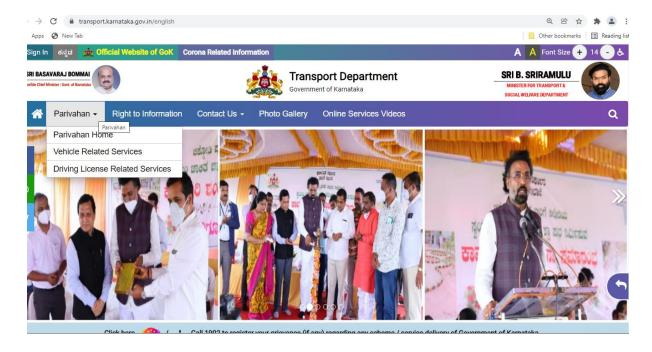
Step 1: Please visit the

URL: https://transport.karnataka.gov.in/english



Step 2: Please visit the

URLhttps://vahan.parivahan.gov.in/vahanservice/vahan/ui/statevalidation/homepage.xhtml



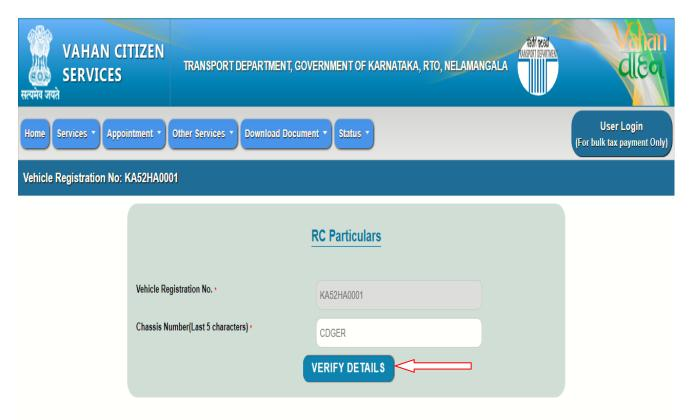
Step 3: Enter Your Vehicle Number and Proceed



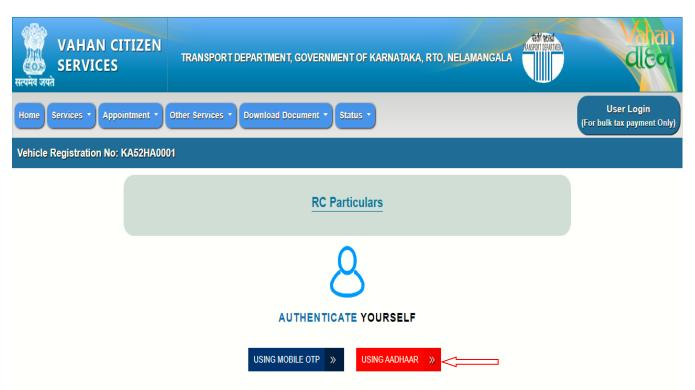
Step 4: Select RC Particulars Service



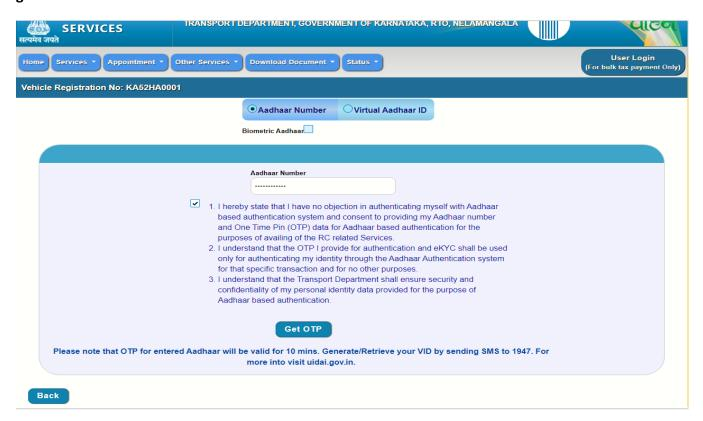
Step 5: Enter last Five digits Chassis number and click verify details.



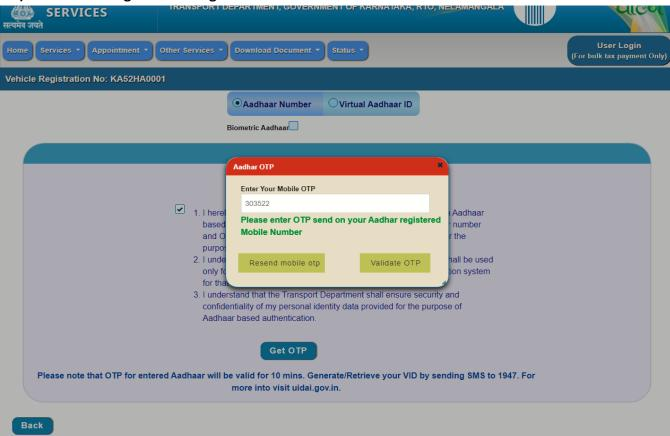
Step 6: Authenticate the service Using Aadhaar or mobile OTP:



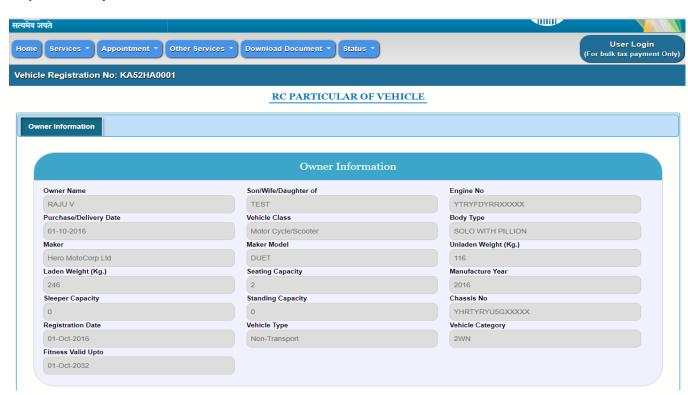
Step 7: if You are Using Aadhar number authentication, Enter Aadhaar Number and Click get OTP.



Step 8: OTP will be generated registered Aadhar mobile number and validate OTP.



Step 9: Click Payment

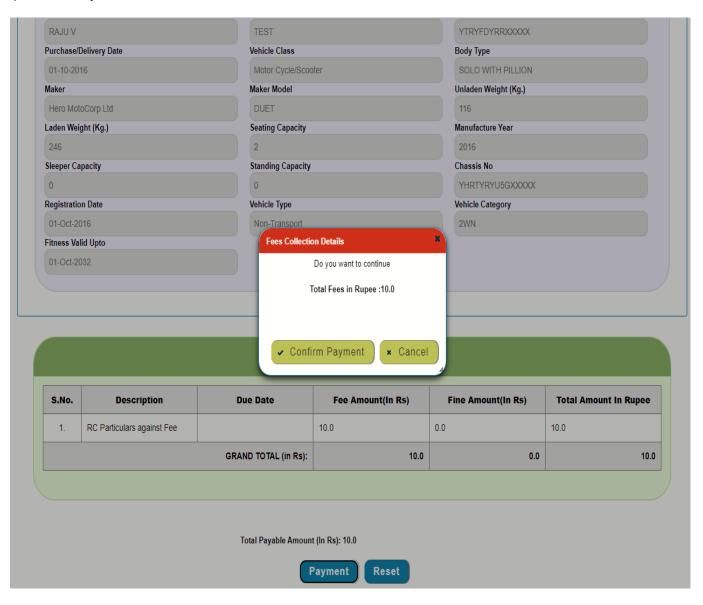


Total Payable Amount (In Rs): 10.0

Payment

Reset

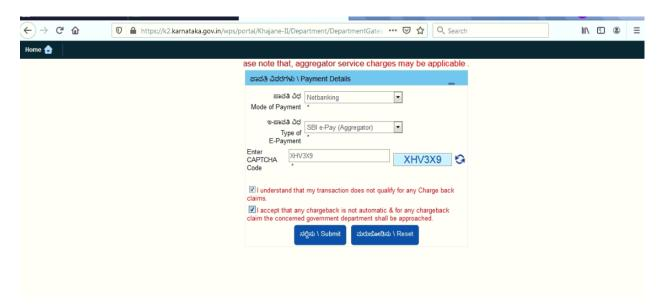
i) Confirm Payment details



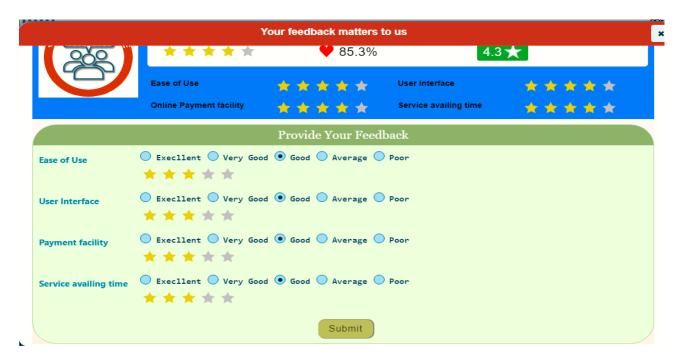
ii) Select Payment gate way.



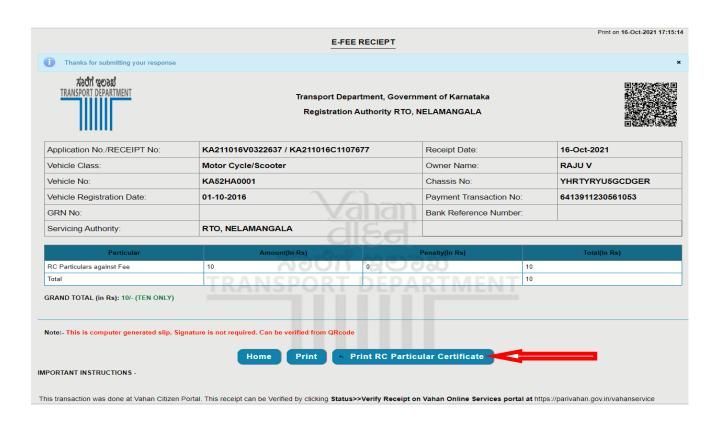
iii)



Step 10: Provide Your Feedback for the services and Submit



Step 11: Click Print RC particulars Certificate



RC particulars Certificate



Printed On: 16-Oct-2021 17:16:23

Note: This is a computer generated document. Authority Signature is not required. The document can't be used a MV document in the Vehicle.